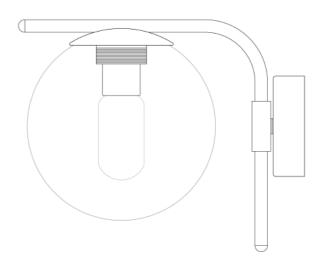


MLWL418ANTBRSCL **Antique Brass**





MATERIAL	Brass Glass
HEIGHT	23cm 9.06"
WIDTH DIAMETER	17cm 6.69"
LENGTH PROJECTION	25cm 9.84"
WEIGHT	1.1KG 2.43lbs
LAMP HOLDER	E27 or E26 *
MAX WATTAGE	40W x 1
VOLTAGE	220/240v or 110/120v*
IP RATING	20
CLASS PROTECTION	1
SHADE CODE	GL179
CABLE CHAIN BAR LENGT	n/a
CABLE TYPE	-

Fixing Bracket MLWB15 | Antique Brass

* Fixing bracket may differ for UL wired products.

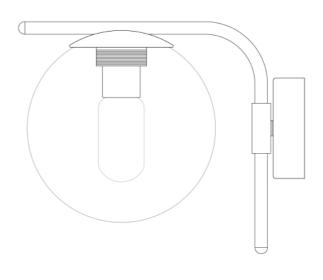






MLWL418ANTBRSFR **Antique Brass**





MATERIAL	Brass Glass
HEIGHT	23cm 9.06"
WIDTH DIAMETER	17cm 6.69"
LENGTH PROJECTION	25cm 9.84"
WEIGHT	1.1KG 2.43lbs
LAMP HOLDER	E27 or E26 *
MAX WATTAGE	40W x 1
VOLTAGE	220/240v or 110/120v*
IP RATING	20
CLASS PROTECTION	1
SHADE CODE	GL180
CABLE CHAIN BAR LENGT	n/a
CABLE TYPE	-

Fixing Bracket MLWB15 | Antique Brass

* Fixing bracket may differ for UL wired products.

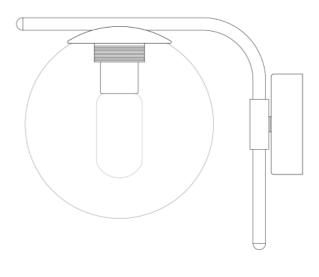






MLWL418ANTBRSSM **Antique Brass**





MATERIAL	Brass Glass
HEIGHT	23cm 9.06"
WIDTH DIAMETER	17cm 6.69"
LENGTH PROJECTION	25cm 9.84"
WEIGHT	1.1KG 2.43lbs
LAMP HOLDER	E27 or E26 *
MAX WATTAGE	40W x 1
VOLTAGE	220/240v or 110/120v*
IP RATING	20
CLASS PROTECTION	1
SHADE CODE	GL183
CABLE CHAIN BAR LENGT	n/a
CABLE TYPE	-

Fixing Bracket MLWB15 | Antique Brass

* Fixing bracket may differ for UL wired products.

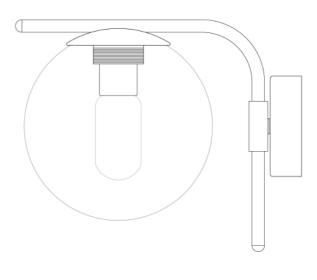






Antique Silver MLWL418ANTSLVCL





MATERIAL	Brass Glass
HEIGHT	23cm 9.06"
WIDTH DIAMETER	17cm 6.69"
LENGTH PROJECTION	25cm 9.84"
WEIGHT	1.1KG 2.43lbs
LAMP HOLDER	E27 or E26 *
MAX WATTAGE	40W x 1
VOLTAGE	220/240v or 110/120v*
IP RATING	20
CLASS PROTECTION	1
SHADE CODE	GL179
CABLE CHAIN BAR LENGT	n/a
CABLE TYPE	-

Fixing Bracket MLWB15 | Antique Silver

* Fixing bracket may differ for UL wired products.

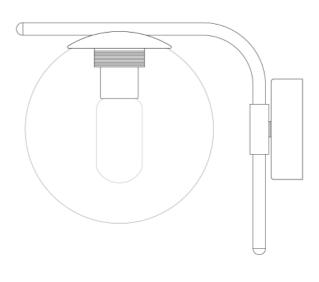






Antique Silver MLWL418ANTSLVFR





MATERIAL	Brass Glass
HEIGHT	23cm 9.06"
WIDTH DIAMETER	17cm 6.69"
LENGTH PROJECTION	25cm 9.84"
WEIGHT	1.1KG 2.43lbs
LAMP HOLDER	E27 or E26 *
MAX WATTAGE	40W x 1
VOLTAGE	220/240v or 110/120v*
IP RATING	20
CLASS PROTECTION	1
SHADE CODE	GL180
CABLE CHAIN BAR LENGT	n/a
CABLE TYPE	-

Fixing Bracket MLWB15 | Antique Silver

* Fixing bracket may differ for UL wired products.

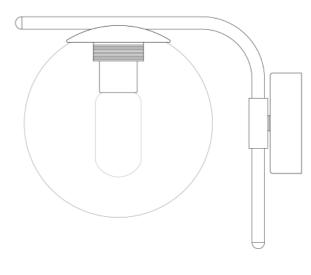






Antique Silver MLWL418ANTSLVSM





MATERIAL	Brass Glass
HEIGHT	23cm 9.06"
WIDTH DIAMETER	17cm 6.69"
LENGTH PROJECTION	25cm 9.84"
WEIGHT	1.1KG 2.43lbs
LAMP HOLDER	E27 or E26 *
MAX WATTAGE	40W x 1
VOLTAGE	220/240v or 110/120v*
IP RATING	20
CLASS PROTECTION	I
SHADE CODE	GL183
CABLE CHAIN BAR LENGT	n/a
CABLE TYPE	-

Fixing Bracket MLWB15 | Antique Silver

* Fixing bracket may differ for UL wired products.

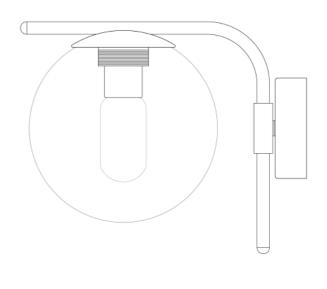






MLWL418PCMBKCL Matt Black





MATERIAL	Brass Aluminium Glass
HEIGHT	23cm 9.06"
WIDTH DIAMETER	17cm 6.69"
LENGTH PROJECTION	25cm 9.84"
WEIGHT	1.1KG 2.43lbs
LAMP HOLDER	E27 or E26 *
MAX WATTAGE	40W x 1
VOLTAGE	220/240v or 110/120v*
IP RATING	20
CLASS PROTECTION	1
SHADE CODE	GL179
CABLE CHAIN BAR LENGT	n/a
CABLE TYPE	-

Fixing Bracket MLWB15 | Matt Black

* Fixing bracket may differ for UL wired products.

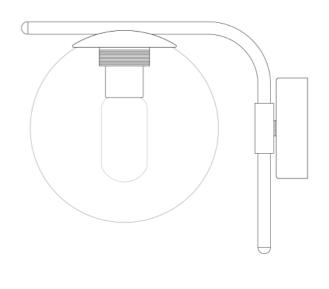






MLWL418PCMBKFR Matt Black





MATERIAL	Brass Aluminium Glass
HEIGHT	23cm 9.06"
WIDTH DIAMETER	17cm 6.69"
LENGTH PROJECTION	25cm 9.84"
WEIGHT	1.1KG 2.43lbs
LAMP HOLDER	E27 or E26 *
MAX WATTAGE	40W x 1
VOLTAGE	220/240v or 110/120v*
IP RATING	20
CLASS PROTECTION	1
SHADE CODE	GL180
CABLE CHAIN BAR LENGT	n/a
CABLE TYPE	-

Fixing Bracket MLWB15 | Matt Black

* Fixing bracket may differ for UL wired products.

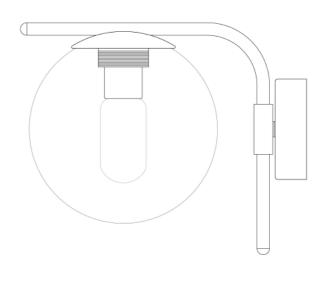






MLWL418PCMBKSM Matt Black





MATERIAL	Brass Glass Aluminium
HEIGHT	23cm 9.06"
WIDTH DIAMETER	17cm 6.69"
LENGTH PROJECTION	25cm 9.84"
WEIGHT	1.1KG 2.43lbs
LAMP HOLDER	E27 or E26 *
MAX WATTAGE	40W x 1
VOLTAGE	220/240v or 110/120v*
IP RATING	20
CLASS PROTECTION	1
SHADE CODE	GL183
CABLE CHAIN BAR LENGT	n/a
CABLE TYPE	-

Fixing Bracket MLWB15 | Matt Black

* Fixing bracket may differ for UL wired products.

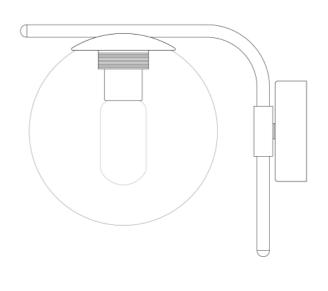






MLWL418PCWTECL White





MATERIAL	Brass Aluminium Glass
HEIGHT	23cm 9.06"
WIDTH DIAMETER	17cm 6.69"
LENGTH PROJECTION	25cm 9.84"
WEIGHT	1.1KG 2.43lbs
LAMP HOLDER	E27 or E26 *
MAX WATTAGE	40W x 1
VOLTAGE	220/240v or 110/120v*
IP RATING	20
CLASS PROTECTION	T
SHADE CODE	GL179
CABLE CHAIN BAR LENGT	n/a
CABLE TYPE	-

Fixing Bracket MLWB15 | White

* Fixing bracket may differ for UL wired products.

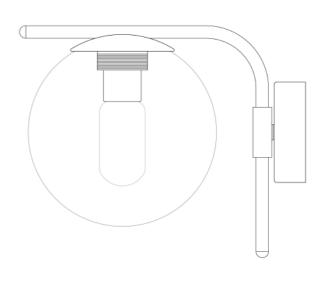






MLWL418PCWTEFR White





MATERIAL	Brass Aluminium Glass
HEIGHT	23cm 9.06"
WIDTH DIAMETER	17cm 6.69"
LENGTH PROJECTION	25cm 9.84"
WEIGHT	1.1KG 2.43lbs
LAMP HOLDER	E27 or E26 *
MAX WATTAGE	40W x 1
VOLTAGE	220/240v or 110/120v*
IP RATING	20
CLASS PROTECTION	T
SHADE CODE	GL180
CABLE CHAIN BAR LENGT	n/a
CABLE TYPE	-

Fixing Bracket MLWB15 | White

* Fixing bracket may differ for UL wired products.

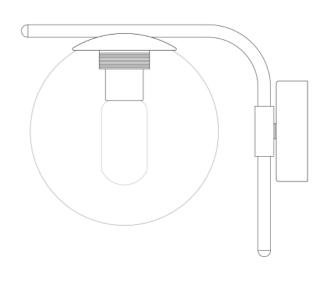






MLWL418PCWTESM White





MATERIAL	Brass Glass Aluminium
HEIGHT	23cm 9.06"
WIDTH DIAMETER	17cm 6.69"
LENGTH PROJECTION	25cm 9.84"
WEIGHT	1.1KG 2.43lbs
LAMP HOLDER	E27 or E26 *
MAX WATTAGE	40W x 1
VOLTAGE	220/240v or 110/120v*
IP RATING	20
CLASS PROTECTION	1
SHADE CODE	GL183
CABLE CHAIN BAR LENGT	n/a
CABLE TYPE	-

Fixing Bracket MLWB15 | White

* Fixing bracket may differ for UL wired products.



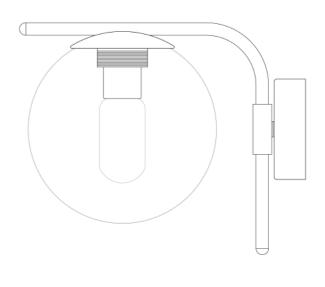




MLWL418POLBRSCL

Polished Brass





MATERIAL	Brass Glass
HEIGHT	23cm 9.06"
WIDTH DIAMETER	17cm 6.69"
LENGTH PROJECTION	25cm 9.84"
WEIGHT	1.1KG 2.43lbs
LAMP HOLDER	E27 or E26 *
MAX WATTAGE	40W x 1
VOLTAGE	220/240v or 110/120v*
IP RATING	20
CLASS PROTECTION	1
SHADE CODE	GL179
CABLE CHAIN BAR LENGT	n/a
CABLE TYPE	-

Fixing Bracket MLWB15 | Polished Brass

* Fixing bracket may differ for UL wired products.

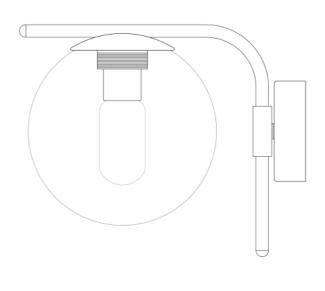






MLWL418POLBRSFR **Polished Brass**





MATERIAL	Brass Glass
HEIGHT	23cm 9.06"
WIDTH DIAMETER	17cm 6.69"
LENGTH PROJECTION	25cm 9.84"
WEIGHT	1.1KG 2.43lbs
LAMP HOLDER	E27 or E26 *
MAX WATTAGE	40W x 1
VOLTAGE	220/240v or 110/120v*
IP RATING	20
CLASS PROTECTION	1
SHADE CODE	GL180
CABLE CHAIN BAR LENGT	n/a
CABLE TYPE	-

Fixing Bracket MLWB15 | Polished Brass

* Fixing bracket may differ for UL wired products.

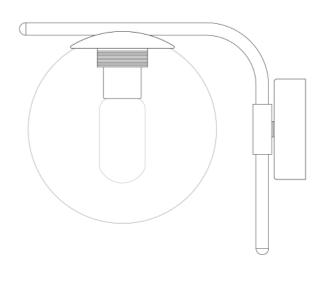






MLWL418POLBRSSM **Polished Brass**





MATERIAL	Brass Glass
HEIGHT	23cm 9.06"
WIDTH DIAMETER	17cm 6.69"
LENGTH PROJECTION	25cm 9.84"
WEIGHT	1.1KG 2.43lbs
LAMP HOLDER	E27 or E26 *
MAX WATTAGE	40W x 1
VOLTAGE	220/240v or 110/120v*
IP RATING	20
CLASS PROTECTION	1
SHADE CODE	GL183
CABLE CHAIN BAR LENGT	n/a
CABLE TYPE	-

Fixing Bracket MLWB15 | Polished Brass

* Fixing bracket may differ for UL wired products.

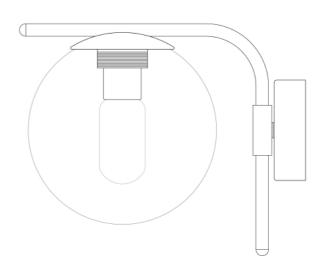






MLWL418SATBRSCL Satin Brass





MATERIAL	Brass Glass
HEIGHT	23cm 9.06"
WIDTH DIAMETER	17cm 6.69"
LENGTH PROJECTION	25cm 9.84"
WEIGHT	1.1KG 2.43lbs
LAMP HOLDER	E27 or E26 *
MAX WATTAGE	40W x 1
VOLTAGE	220/240v or 110/120v*
IP RATING	20
CLASS PROTECTION	I
SHADE CODE	GL179
CABLE CHAIN BAR LENGT	n/a
CABLE TYPE	-

Fixing Bracket MLWB15 | Satin Brass

* Fixing bracket may differ for UL wired products.

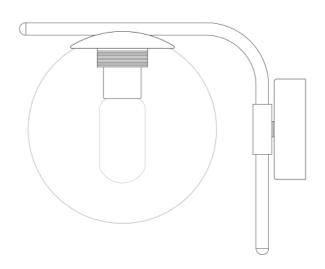






MLWL418SATBRSFR Satin Brass





MATERIAL	Brass Glass
HEIGHT	23cm 9.06"
WIDTH DIAMETER	17cm 6.69"
LENGTH PROJECTION	25cm 9.84"
WEIGHT	1.1KG 2.43lbs
LAMP HOLDER	E27 or E26 *
MAX WATTAGE	40W x 1
VOLTAGE	220/240v or 110/120v*
IP RATING	20
CLASS PROTECTION	I
SHADE CODE	GL180
CABLE CHAIN BAR LENGT	n/a
CABLE TYPE	-

Fixing Bracket MLWB15 | Satin Brass

* Fixing bracket may differ for UL wired products.

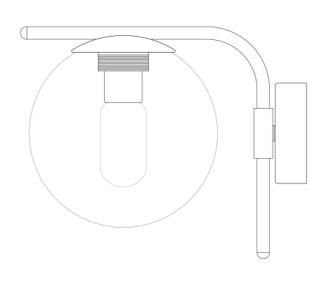






MLWL418SATBRSSM Satin Brass





MATERIAL	Brass Glass
HEIGHT	23cm 9.06"
WIDTH DIAMETER	17cm 6.69"
LENGTH PROJECTION	25cm 9.84"
WEIGHT	1.1KG 2.43lbs
LAMP HOLDER	E27 or E26 *
MAX WATTAGE	40W x 1
VOLTAGE	220/240v or 110/120v*
IP RATING	20
CLASS PROTECTION	1
SHADE CODE	GL183
CABLE CHAIN BAR LENGT	n/a
CABLE TYPE	-

Fixing Bracket MLWB15 | Satin Brass

* Fixing bracket may differ for UL wired products.



