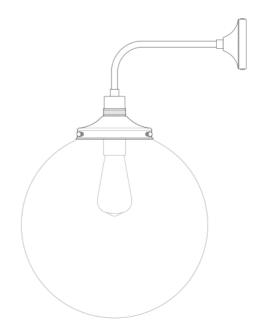


MLWL408ANTBRSCL Antique Brass

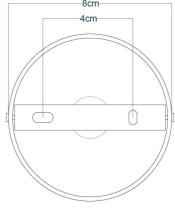


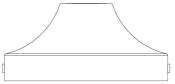


MATERIAL	Brass Glass
HEIGHT	45cm 17.72"
WIDTH DIAMETER	30cm 11.81"
LENGTH PROJECTION	35cm 13.78"
WEIGHT	1.5KG 3.31lbs
LAMPHOLDER	E27 or E26
MAX WATTAGE	40W x 1
VOLTAGE	220/240v or 110/120v
IP RATING	20
CLASS PROTECTION	1
SHADE	GL136
FLEX BAR CHAIN LENGT	n/a
CABLE TYPE	

Fixing Bracket MLWB03 | Antique Brass

*For UL wired lights, fixing bracket may differ





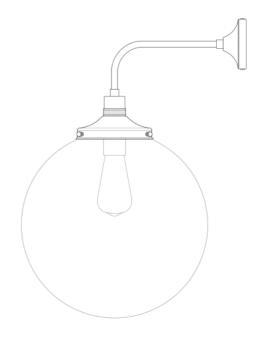






MLWL408ANTBRSOP Antique Brass







MATERIAL	Brass Glass
HEIGHT	45cm 17.72"
WIDTH DIAMETER	30cm 11.81"
LENGTH PROJECTION	35cm 13.78"
WEIGHT	1.5KG 3.31lbs
LAMPHOLDER	E27 or E26
MAX WATTAGE	40W x 1
VOLTAGE	220/240v or 110/120v
IP RATING	20
CLASS PROTECTION	1
SHADE	GL044C
FLEX BAR CHAIN LENGT	n/a
CABLE TYPE	

Fixing Bracket MLWB03 | Antique Brass

*For UL wired lights, fixing bracket may differ











MLWL408ANTSLVCL Antique Silver

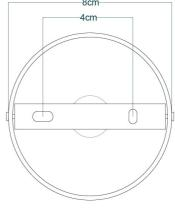





MATERIAL	Brass Glass
HEIGHT	45cm 17.72"
WIDTH DIAMETER	30cm 11.81"
LENGTH PROJECTION	35cm 13.78"
WEIGHT	1.5KG 3.31lbs
LAMPHOLDER	E27 or E26
MAX WATTAGE	40W x 1
VOLTAGE	220/240v or 110/120v
IP RATING	20
CLASS PROTECTION	1
SHADE	GL136
FLEX BAR CHAIN LENGT	n/a
CABLE TYPE	

Fixing Bracket MLWB03 | Antique Silver

*For UL wired lights, fixing bracket may differ





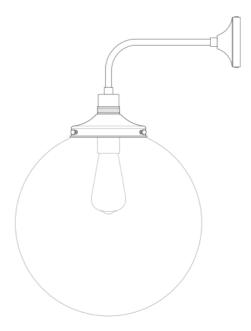






MLWL408ANTSLVOP Antique Silver

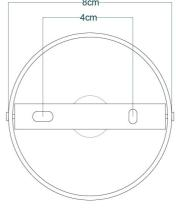


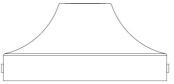


MATERIAL	Brass Glass
HEIGHT	45cm 17.72"
WIDTH DIAMETER	30cm 11.81"
LENGTH PROJECTION	35cm 13.78"
WEIGHT	1.5KG 3.31lbs
LAMPHOLDER	E27 or E26
MAX WATTAGE	40W x 1
VOLTAGE	220/240v or 110/120v
IP RATING	20
CLASS PROTECTION	1
SHADE	GL044C
FLEX BAR CHAIN LENGT	n/a
CABLE TYPE	

Fixing Bracket MLWB03 | Antique Silver

*For UL wired lights, fixing bracket may differ











MLWL408POLBRSCL Polished Brass




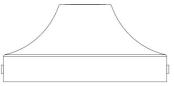


MATERIAL	Brass Glass
HEIGHT	45cm 17.72"
WIDTH DIAMETER	30cm 11.81"
LENGTH PROJECTION	35cm 13.78"
WEIGHT	1.5KG 3.31lbs
LAMPHOLDER	E27 or E26
MAX WATTAGE	40W x 1
VOLTAGE	220/240v or 110/120v
IP RATING	20
CLASS PROTECTION	1
SHADE	GL136
FLEX BAR CHAIN LENGT	n/a
CABLE TYPE	

Fixing Bracket MLWB03 | Polished Brass

*For UL wired lights, fixing bracket may differ





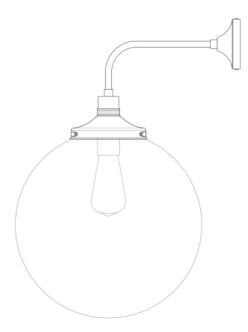






MLWL408POLBRSOP Polished Brass

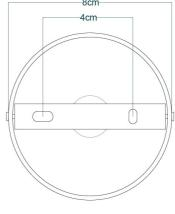





MATERIAL	Brass Glass
HEIGHT	45cm 17.72"
WIDTH DIAMETER	30cm 11.81"
LENGTH PROJECTION	35cm 13.78"
WEIGHT	1.5KG 3.31lbs
LAMPHOLDER	E27 or E26
MAX WATTAGE	40W x 1
VOLTAGE	220/240v or 110/120v
IP RATING	20
CLASS PROTECTION	1
SHADE	GL044C
FLEX BAR CHAIN LENGT	n/a
CABLE TYPE	

Fixing Bracket MLWB03 | Polished Brass

*For UL wired lights, fixing bracket may differ





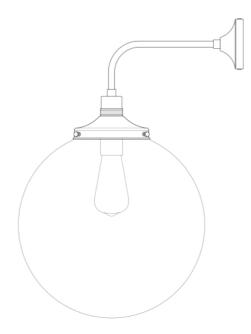






MLWL408SATBRSCL Satin Brass

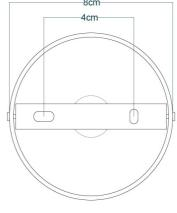





MATERIAL	Brass Glass
HEIGHT	45cm 17.72"
WIDTH DIAMETER	30cm 11.81"
LENGTH PROJECTION	35cm 13.78"
WEIGHT	1.5KG 3.31lbs
LAMPHOLDER	E27 or E26
MAX WATTAGE	40W x 1
VOLTAGE	220/240v or 110/120v
IP RATING	20
CLASS PROTECTION	1
SHADE	GL136
FLEX BAR CHAIN LENGT	n/a
CABLE TYPE	

Fixing Bracket MLWB03 | Satin Brass

*For UL wired lights, fixing bracket may differ





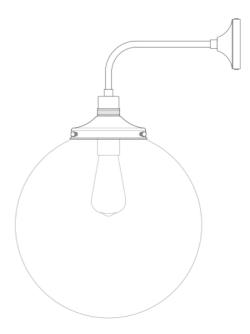






MLWL408SATBRSOP Satin Brass





MATERIAL	Brass Glass
HEIGHT	45cm 17.72"
WIDTH DIAMETER	30cm 11.81"
LENGTH PROJECTION	35cm 13.78"
WEIGHT	1.5KG 3.31lbs
LAMPHOLDER	E27 or E26
MAX WATTAGE	40W x 1
VOLTAGE	220/240v or 110/120v
IP RATING	20
CLASS PROTECTION	1
SHADE	GL044C
FLEX BAR CHAIN LENGT	n/a
CABLE TYPE	

Fixing Bracket MLWB03 | Satin Brass

*For UL wired lights, fixing bracket may differ

