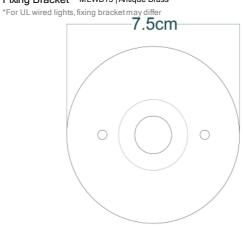


MLP461ANTBRSCL **Antique Brass**



| MATERIAL | Brass Glass |
|--------------------------|--|
| HEIGHT | 16.5cm 6.5" |
| WIDTH DIAMETER | 15cm 5.91" |
| LENGTH PROJECTION | n/a |
| WEIGHT | 0.54KG 1.19lbs |
| LAMPHOLDER | G9 x 1 |
| MAX WATTAGE | 6.5W x 1 |
| VOLTAGE | 220/240v or 110/120v |
| IP RATING | 20 |
| CLASS PROTECTION | T |
| SHADE | GL170 |
| FLEX BAR CHAIN LENGT | 100cm 40" |
| CABLE TYPE | MLCA002 2 Core Twist Brown Braid PVC |

Fixing Bracket MLWB13 | Antique Brass











MLP461ANTBRSFR **Antique Brass**



| MATERIAL | Brass Glass |
|--------------------------|--|
| HEIGHT | 16.5cm 6.5" |
| WIDTH DIAMETER | 15cm 5.91" |
| LENGTH PROJECTION | n/a |
| WEIGHT | 0.54KG 1.19lbs |
| LAMPHOLDER | G9 x 1 |
| MAX WATTAGE | 6.5W x 1 |
| VOLTAGE | 220/240v or 110/120v |
| IP RATING | 20 |
| CLASS PROTECTION | <u>I</u> |
| SHADE | GL171 |
| FLEX BAR CHAIN LENGT | 100cm 40" |
| CABLE TYPE | MLCA002 2 Core Twist Brown Braid PVC |

Fixing Bracket MLWB13 | Antique Brass











Antique Silver MLP461ANTSLVCL



| MATERIAL | Brass Glass |
|--------------------------|--|
| HEIGHT | 16.5cm 6.5" |
| WIDTH DIAMETER | 15cm 5.91" |
| LENGTH PROJECTION | n/a |
| WEIGHT | 0.54KG 1.19lbs |
| LAMPHOLDER | G9 x 1 |
| MAX WATTAGE | 6.5W x 1 |
| VOLTAGE | 220/240v or 110/120v |
| IP RATING | 20 |
| CLASS PROTECTION | T |
| SHADE | GL170 |
| FLEX BAR CHAIN LENGT | 100cm 40" |
| CABLE TYPE | MLCA001 2 Core Twist Black Braid PVC |

Fixing Bracket MLWB13 | Antique Silver











Antique Silver MLP461ANTSLVFR



| MATERIAL | Brass Glass |
|--------------------------|--|
| HEIGHT | 16.5cm 6.5" |
| WIDTH DIAMETER | 15cm 5.91" |
| LENGTH PROJECTION | n/a |
| WEIGHT | 0.54KG 1.19lbs |
| LAMPHOLDER | G9 x 1 |
| MAX WATTAGE | 6.5W x 1 |
| VOLTAGE | 220/240v or 110/120v |
| IP RATING | 20 |
| CLASS PROTECTION | I |
| SHADE | GL171 |
| FLEX BAR CHAIN LENGT | 100cm 40" |
| CABLE TYPE | MLCA001 2 Core Twist Black Braid PVC |

Fixing Bracket MLWB13 | Antique Silver









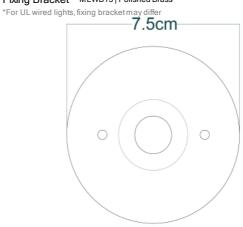


MLP461POLBRSCL **Polished Brass**



| MATERIAL | Brass Glass |
|--------------------------|--|
| HEIGHT | 16.5cm 6.5" |
| WIDTH DIAMETER | 15cm 5.91" |
| LENGTH PROJECTION | n/a |
| WEIGHT | 0.54KG 1.19lbs |
| LAMPHOLDER | G9 x 1 |
| MAX WATTAGE | 6.5W x 1 |
| VOLTAGE | 220/240v or 110/120v |
| IP RATING | 20 |
| CLASS PROTECTION | <u>I</u> |
| SHADE | GL170 |
| FLEX BAR CHAIN LENGT | 100cm 40" |
| CABLE TYPE | MLCA001 2 Core Twist Black Braid PVC |

Fixing Bracket MLWB13 | Polished Brass













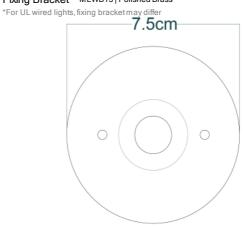


MLP461POLBRSFR **Polished Brass**



| MATERIAL | Brass Glass |
|--------------------------|--|
| HEIGHT | 16.5cm 6.5" |
| WIDTH DIAMETER | 15cm 5.91" |
| LENGTH PROJECTION | n/a |
| WEIGHT | 0.54KG 1.19lbs |
| LAMPHOLDER | G9 x 1 |
| MAX WATTAGE | 6.5W x 1 |
| VOLTAGE | 220/240v or 110/120v |
| IP RATING | 20 |
| CLASS PROTECTION | I . |
| SHADE | GL171 |
| FLEX BAR CHAIN LENGT | 100cm 40" |
| CABLE TYPE | MLCA001 2 Core Twist Black Braid PVC |

Fixing Bracket MLWB13 | Polished Brass















MLP461SATBRSCL Satin Brass



| MATERIAL | Brass Glass |
|--------------------------|--|
| HEIGHT | 16.5cm 6.5" |
| WIDTH DIAMETER | 15cm 5.91" |
| LENGTH PROJECTION | n/a |
| WEIGHT | 0.54KG 1.19lbs |
| LAMPHOLDER | G9 x 1 |
| MAX WATTAGE | 6.5W x 1 |
| VOLTAGE | 220/240v or 110/120v |
| IP RATING | 20 |
| CLASS PROTECTION | T |
| SHADE | GL170 |
| FLEX BAR CHAIN LENGT | 100cm 40" |
| CABLE TYPE | MLCA001 2 Core Twist Black Braid PVC |

Fixing Bracket MLWB13 | Satin Brass













MLP461SATBRSFR Satin Brass



| MATERIAL | Brass Glass |
|--------------------------|--|
| HEIGHT | 16.5cm 6.5" |
| WIDTH DIAMETER | 15cm 5.91" |
| LENGTH PROJECTION | n/a |
| WEIGHT | 0.54KG 1.19lbs |
| LAMPHOLDER | G9 x 1 |
| MAX WATTAGE | 6.5W x 1 |
| VOLTAGE | 220/240v or 110/120v |
| IP RATING | 20 |
| CLASS PROTECTION | I . |
| SHADE | GL171 |
| FLEX BAR CHAIN LENGT | 100cm 40" |
| CABLE TYPE | MLCA001 2 Core Twist Black Braid PVC |

Fixing Bracket MLWB13 | Satin Brass







